

# Year 11 2021 Assessment Guidelines

# Abbreviations used in this document

NESA NSW Education Standards Authority (previously BOSTES)

SCSoDE Southern Cross School of Distance Education

RoSA Record of Student Achievement

HSC Higher School Certificate

KLA Key Learning Areas

VET Vocational Education and Training

DEMS Distance Education Management System

# **Table of Contents**

Abbreviations used in thisdocument	2
Year 11 Course Overview	6
Satisfactory completion of Year 11 courses	
Record of Student Achievement	
Pattern of study	7
Literacy and Numeracy requirements	7
Schools with single course students accessing distance education	7
All my own work	7
"N" Determinations	
Students who accumulate the HSC (Pathways)	8
Compressed course delivery	8
Attendance	8
Repeat Students	
Courses studied with an Outside Tutor	8
Year 11 Assessment Procedures	9
Assessment tasks	
Timing and notification of assessment tasks	9
Number of assessment tasks	9
Value of assessment tasks	
Nature of assessment tasks	10
Invalid assessment tasks	10
Mode of submission and due date of assessment tasks	10
Feedback on completed assessment tasks	
Extensions	
Late Submission of a Task	
Non-completion of assessment tasks	11
Non serious attempt	
Appeals against assessment task determinations	
Disability provisions	
Assessment marks	
Reporting	13
Year 11 Grades for the RoSA	
The Year 11 Common Grade Scale	
Examinations and tasks to be completed under exam conditions	
Examination timetables	
Illness/Misadventure	
Honesty in assessment	
Malpractice	
Consequences of malpractice	
Unsatisfactory completion of a subject	
Communicating school policy and procedures regarding assessment	
Evaluating the school policy	
Responsibility of the student	
Responsibility of the supervisor	
Responsibility of the teacher	
Contacts for Assessment Advice	
Forms	
Application for extension of time for an assessment task	
Decision for extension of time for an assessment task	
Appeal against assessment task determinations	
Malpractice determination appeal	
Supervisor's statement Malpractice determination appeal	28

Illness/misadventure appeal	
Supervisor's statement Illness/misadventure appea	
Non-serious attempt determination appeal	
Supervisor's statement Non-serious attempt detern	• •
Assessment Schedules for full-time courses	
Aboriginal Studies	
Agriculture	
Ancient History	
Biology	
Business Studies	
Chemistry	
Community and Family Studies	
Dance	40
Design and Technology	40
Driver Education	41
Earth & Environmental Science	41
Economics	42
Engineering Studies	42
English Advanced	43
English Extension	43
English Standard	44
English Studies	44
Exploring Early Childhood	45
Financial Management	45
Food Technology	46
French Beginners	47
French Continuers	47
Geography	48
German Beginners	
German Continuers	49
Indonesian Beginners	50
Indonesian Continuers	
Industrial Technology - Electronics Technologies.	
Industrial Technology – Multimedia Technologies	
Information Processes and Technology	
Investigating Science	
Italian Beginners	
Italian Continuers	
Japanese Beginners	
Japanese Continuers	
Legal Studies	
Marine Studies	
Mathematics Advanced	
Mathematics Extension 1	
Mathematics Standard	
Modern History	
Music 1	58

Music 2	58
PDHPE	59
Photography Video & Digital Imaging	59
Physics	60
Society and Culture	60
Software Design and Development	61
Spanish Beginners	62
Spanish Continuers	62
Sport, Lifestyle and Recreation	63
Studies of Religion 1 unit	64
Studies of Religion 2 unit	64
Textiles and Design	65
Visual Art	65
Visual Design	66
Work Studies	66
VET Courses	67
BSB20115 Certificate II in Business Services	68
FSK20113 Foundation Skills for Work & Vocational Pathways	69
Assessment Events for Hospitality Food and Beverage	70
Delivery Strategy B	70
SIT20316 Certificate II Hospitality	70
(2 Units x 2 Years)	70
	71
SIR30216 Certificate III in Retail	71
Study support information	
Study Skills and Time Management	
Important considerations	
A Note on ForgettingStudy and Exams	
Memory and Learning Styles	
Learning Styles	
When you are studying:	
Some Further Memory Advice and Examination Strategies	
Examination Strategies	
A Glossary of Key Words	

# **Year 11 Course Overview**

This booklet contains information concerning assessment tasks used to measure academic progress for Year 11 courses at Southern Cross School of Distance Education.

Assessment of academic progress will measure a student's achievement relative to other students attempting the same course.

Assessment includes both formal situations and observation of student's performance. In a particular subject, these may involve some of the following:

- written, practical, speaking and listening tasks
- assignments including essays and practical tasks
- projects of varying degrees of length and complexity
- one examination or task under exam conditions

Each course will issue information regarding requirements that are particular to that course. A maximum of three assessment tasks, with a limit of one examination within this three.

# Satisfactory completion of Year 11 courses

Satisfactory completion of Year 11 courses to the value of 12 units is a prerequisite for the award of a Higher School Certificate.

Satisfactory completion of each Year 11 course is dependent on students successfully applying the information in this booklet and showing diligent and sustained application to their studies.

Before a student can be judged to have satisfactorily completed a Year 11 course the Principal must certify that they have:

- 1. made a satisfactory effort in all their studies, i.e. applied themselves with diligence and made a sustained effort
- 2. achieved some or all of the syllabus outcomes
- 3. completed the course requirements in terms of practical, oral and project works, i.e.have followed the course as set by the school
- 4. satisfactory completion of required work placement hours for VET Framework courses if applicable.

#### **Record of Student Achievement**

The Record of School Achievement (RoSA) is the credential for students who leave school after Year 10 and before they receive their Higher School Certificate (HSC). The RoSA is not a one off document, it is a progressive credential. Students will only receive their RoSA once they leave school prior to completing the HSC.

The RoSA will provide a profile of the achievement of each student in relation to the course performance descriptors for Year 10 and 11. At the end of Year 11 student's achievement will be recorded to indicate their achievements in the course they have studied over the Year 11 year. Eligibility for the awarding of a RoSA is gained through the satisfactory completion of Stage 5 courses in Year 10. Where a student has been deemed ineligible for a RoSA credential they will receive a transcript of study.

# Pattern of study

NESA mandates that to be eligible for the RoSA and the HSC you must complete a Year 11 pattern of study comprising at least 12 units that includes:

- at least six units of Board Developed Courses
- at least two units of a Board Developed Course in English
- at least three courses of two-unit value or greater (either Board Developed or Board Endorsed Courses)
- at least four subjects.

For a Year 11 year leading to an HSC with an ATAR (university entrance) your pattern of study must include:

- at least 12 units (i.e. 6subjects)
- at least 10 units of Board Developed Courses
- at least 2 units of a Board Developed course in English ( not English Studies)
- at least 8 units of category A courses
- only 2 units of Category B courses(VET)

# **Literacy and Numeracy requirements**

The new Stronger HSC Literacy and Numeracy requirements will apply to students completing the HSC in 2020. This means students selecting a Pathways Pattern of Study for 2020 or after will be affected.

# Schools with single course students accessing distance education

The distance education enrolment guidelines state:

"The maximum number of units studied by a student including the distance education course, must not exceed 13 units in the Year 11 course and 11 units for the HSC course."

# All my own work

Students must complete the *HSC: All my own work* course as a requirement for enrolment in Year 11 courses. Completion of this course must be recorded on the NESA schools online data collection section prior to Year 11 course entries.

Students entered only as Stage 6 Life Skills courses are exempt from this requirement.

#### "N" Determinations

Students who do not make a genuine attempt to adequately complete their course may be awarded an "N" determination in that subject. This means that the course will not be recognised for the RoSA or HSC.

If a student is in danger of receiving an "N" determination the faculty will inform the students and confirm with a letter home. This letter will include details of all outstanding work to be completed and this will be done in time for the student to redeem his/her position. N determinations are made in September each year.

# Students who accumulate the HSC (Pathways)

Students, who gain approval to accumulate the HSC over a number of years, will receive their Year 11 and HSC Assessment information each relevant year.

The Pathways option allows an extended time frame to gain the award of a RoSA or the HSC. When students select the pathways options they still have to meet the requirements of completing each subject in the set 12 month period. Pathways offer an extended time for the awarding of the credential not for the completion of each subject. When completing a pathways option it is the number of subjects that is reduced each year not completion of the same courses over a number of years.

# Compressed course delivery

Students who are enrolled in a compressed course will have an adjusted assessment schedule suitable to the time frame for that mode of delivery. An assessment policy specifically relevant to compressed course students will be provided to the school and students. Students completing compressed courses in 2020 will be assessed on the current HSC requirements rather than the new Stronger HSC requirements.

#### **Attendance**

While NESA does not mandate attendance requirements, the Principal may determine that, as a result of insufficient return of work, the course completion criteria have not been met. This will be regarded seriously by the Principal who will give students early warning of the consequences of such absences. Attendance in DE is viewed as engaging in the learning activities and returning work provided by your teacher in a diligent and sustained manner.

# **Repeat Students**

Students who are repeating Year 11 courses will be assessed only on assessment tasks completed in the repeat year.

# **Courses studied with an Outside Tutor**

The school will submit assessment marks, endorsed by the Principal, for students studying courses with an outside tutor. When AMEB music is taught outside the school, assessment marks are not required.

The details of the SCSoDE Year 11 Assessment Policy follow. This should be read carefully by staff, students and their parents/carers to ensure thorough understanding. Any enquiries can be made to the year adviser, single course coordinator head teacher or curriculum head teacher.

# **Year 11 Assessment Procedures**

Teachers are required to weigh up the individual context of each student in the application of this policy.

# Assessment tasks

Assessment tasks are designed to measure what a student knows and can do in a given course at this school. Assessing student achievement for the RoSA involves the collecting of information on student performance in relation to the syllabus objectives and outcomes addressed through a range of assessment tasks and activities. Through this assessment program along with observations of teaching and learning, teachers will build a profile of the achievements of each student in relation to the common grade scale. Assessment is an integral part of teaching and learning and must be supportive of student learning and achievement.

# Timing and notification of assessment tasks

The assessment period will commence Week 2 Term 1 2020 and conclude Week 10 Term 3 2020. The timing of tasks is published in the assessment schedules included in this booklet. Where possible, all assessment tasks are to be held no later than week 8 of each term, except for the Year 11 examination week in Term 3 2020.

Teachers will provide:

- notification of specific dates of assessment tasks issued in writing at least ten school days prior to the due date for the task.
- information on the type of task, its value, the outcomes to be assessed, marking guidelines and the mode of submission for the task.

Ideally no task will fall within the ten school days prior to the major examinations at the end of the course.

It is the student's responsibility to notify the relevant teacher or the KLA head teacher if they have not received complete details of assessment information for any course. This may have resulted because of absences, illness or other circumstances that prevented the student being given the information.

Students are expected to perform all tasks which are part of the assessment program in the courses being studied.

#### Number of assessment tasks

A balance is essential between obtaining sufficient information about student's learning and the number of assessment task. For 2 unit courses 2 to 3 assessment tasks will be scheduled.

#### Value of assessment tasks

Assessment tasks generally will be worth not less than 20%, or more than 40% of the total available assessment marks. In general, later tasks will carry more weight than earlier tasks.

### Nature of assessment tasks

A range of assessment strategies will be used to ensure that a variety of tasks are provided to assess the different components of each course. Assessment tasks will be appropriate to the outcomes of the course being assessed. The range of tasks used will meet the criteria of the appropriate syllabus, reflecting a range of assessment instruments and an appropriate balance between knowledge /understanding outcomes and skills outcomes.

Tasks will be set at an appropriate level of difficulty that allows the full range of marks to be achieved.

Each faculty will have, on record, a document which shows how the course assessment components given in syllabus documents are incorporated into the assessment program. The relevant head teacher is responsible for ensuring these are present for each course and meet syllabus requirements.

#### Assessment will not:

- take into account the conduct of the student;
- compensate for such factors as; extended illness, misadventure or domestic problems affecting the preparation or performance of a student during the course

# Invalid assessment tasks

An invalid task is one which does not achieve its intended purpose either because of its design or because of problems in its administration.

In the event of an invalid task, a review will occur and the student(s) will be given a replacement task.

# Mode of submission and due date of assessment tasks

All tasks are to be returned to Southern Cross School Distance Education by the due date indicated on the assessment task notification.

Students must submit their assessment tasks via the mode specified on the assessment task notification page. This may include digital or hard copy.

# Feedback on completed assessment tasks

Once an assessment task is marked it will be returned to the student with a mark and a written comment.

#### **Extensions**

Students are able to apply for an extension of time for their assessment tasks. Requests for a time extension for an assessment task must be made to the course teacher prior to the due date.

Students should complete the application for extension of time for an assessment task form enclosed in this booklet and send it to their teacher OR make a request via phone or email and the required form will then be completed and lodged on your behalf by the teacher.

Requests will be granted if the teacher and the subject head teacher are convinced that a genuine case exists.

# Late Submission of a Task

If a student submits an assessment task late without an application for extension of time a 50% penalty for each day late will be imposed.

# Non-completion of assessment tasks

A refusal by a student to complete a task or to meet the submission requirements will result in a zero award for the task.

The teacher will inform the student and parents in writing of the penalty following a telephone call with the student. The task will still need to be completed in order to satisfy the requirements of the course.

In the case of prolonged absences, the head teacher and the deputy principal will confer.

# Non serious attempt

When a student neglects to follow the NESA guidelines of *Good Scholarship*, as set out in the mandatory *All My Own Work* course. Key attributes of good scholarship are being an effective researcher and applying effective study habits.

Effective study is an important part of good scholarship. Being well organised, planning ahead and being sure of what is required will help you to avoid rushing your work and not doing your best.

HSC: All My Own Work > 1. Scholarship Principles and Practices > 1.1 Good scholarship Not completing an assessment task to the best of your ability

# Appeals against assessment task determinations

At times students may appeal against a determination, including a mark or grade, late submission penalty or a zero determination made by a teacher.

The processes for an appeal are:

#### Student

- lodge an appeal in writing within one (1) week of receiving the determination
- > seek support from their year adviser if required, and
- provide documentary evidence from an independent professional, such as a doctor's certificate.

#### **Teacher**

- inform their KLA head teacher, head teacher curriculum and deputy principal of the appeal on the day it is received
- > confer with their KLA head teacher on the acceptability of the explanation, and
- provide their KLA head teacher, the head teacher curriculum and deputy principal with copies of the Appeal and the original written notice of the determination together
- with any other relevant documentation.

#### **Head teacher Curriculum/Principal**

- form a review panel
- > ensure the panel meets promptly after the receipt of the appeal in the school, and,
- notify the appellant in writing the result of their view.

# **Disability provisions**

Disability provisions are available to students who need them to complete a task (e.g. for a reader or scribe, extended time or for large print papers), however no special considerations will be made in marking a completed task.

If disability provisions are required the student must notify the school when first enrolled and again at the beginning of each school year.

### **Assessment marks**

Each faculty is responsible for maintaining complete, accurate and secure records of each assessment task given. This includes duplicate copies, one electronic copy in DEMS and the other as a hard copy in administration.

# Reporting

Formal school reports are prepared at the end of the Year 11 course. These reports will indicate student achievement in course assessment activities, their development of learning behaviours and a teacher comment. Comments will identify areas of student strength and areas for further improvement. Teachers of VET subjects will report on achievement in the VET competencies.

Reports will indicate Year 11 course exam marks, exam ranks and course ranks. In subjects that do not have an end of Year 11 course exam only the course rank will be reported. Course ranks will indicate how the student's achievement compares with that of the cohort group. Student effort will be reflected in the learning behaviours and teacher's comments. The Year 11 Interim Report will include student effort reflected in the learning behaviours and teachers' comments.

# Year 11 Grades for the RoSA

After the completion of each Year 11 course teachers are responsible for recommending a RoSA grade that best reflects the student's achievement as measured against the Common Grade Scale. Grades are reported by NESA on the each student's transcript of study and RoSA or HSC credential.

#### The Year 11 Common Grade Scale

The Common Grade Scale is used to report student achievement in the Year 11 Stage 6 year in all NSW schools and describes performance at each of five grade levels as listed on NESA website:

#### Α

The student demonstrates extensive knowledge of content and understanding of course concepts, and applies highly developed skills and processes in a wide variety of contexts. In addition the student demonstrates creative and critical thinking skills using perceptive analysis and evaluation. The student effectively communicates complex ideas and information.

#### В

The student demonstrates thorough knowledge of content and understanding of course concepts, and applies well-developed skills and processes in a variety of contexts. In addition the student demonstrates creative and critical thinking skills using analysis and evaluation. The student clearly communicates complex ideas and information.

#### C

The student demonstrates sound knowledge of content and understanding of course concepts, and applies skills and processes in a range of familiar contexts. In addition the student demonstrates skills in selecting and integrating information and communicates relevant ideas in an appropriate manner.

#### D

The student demonstrates a basic knowledge of content and understanding of course concepts, and applies skills and processes in some familiar contexts. In addition the student demonstrates skills in selecting and using information and communicates ideas in a descriptive manner.

#### E

The student demonstrates an elementary knowledge of content and understanding of course concepts, and applies some skills and processes with guidance. In addition the student demonstrates elementary skills in recounting information and communicating ideas.

#### Common Grade Scale

# Examinations and tasks to be completed under exam conditions

Students are to be fully supervised in timed conditions as prescribed by the examination notification. Students must be supervised for the full length of the exam or task. Time allowed for the exam or task must be adhered to, with the only exception being for students who have an approved disability provision that allows extra time.

Reading time is provided at the beginning of each examination. During reading time students are not permitted to write, highlight or annotate their paper in anyway. If the examination permits the use of dictionaries, students may consult their dictionary.

#### Student's must not:

- take a mobile phone or programmable watch or device into the examination room or designated exam space
- take any electronic device, including a digital media player or electronic tablet, into the examination room, unless approved by NESA and is listed as required for the exam or task
- speak to any person other than a supervisor during an examination, behave in any way likely to disturb the work of any other student or upset the conduct of the examination
- take into the examination room, or refer to during the examination, any books or notes, any paper, or any equipment other than the equipment listed in the examination timetable
- take water bottles with labels into the exam room
- alter the exam times unless granted permission for disability provisions

Consequences for breaches of the examination rules will result in a finding of malpractice and the assessment task mark will be penalised. Students must make a serious attempt at all examinations.

A serious attempt means attempting all questions to the best of your ability, avoiding foul language or inappropriate responses. Any non-serious attempts will result in a zero determination and students will be required to re sit the examination paper

# **Examination timetables**

Examination timetables will be produced for students; schools will be provided with a copy and are requested to follow. However, schools that do not follow the suggested timetable are requested to hold the exams within the security period of weeks 8, 9 and 10 Term 3 2020 for the Year 11 examinations. No schools are to hold exams after week 10 for the Year 11 examinations as it is too late for marking and to meet course completion deadlines for roll over in to the Year 12 component of the course. Schools are to ensure requests in regard to scheduling of DE exams is communicated to SCSoDE.

# Illness/Misadventure

At times students may suffer an event or illness that affects their ability to participate in or complete an assessment task. If there is an incident which is likely to affect a student's performance, the student can submit an illness/misadventure appeal.

For an examination the student must:

- inform the year adviser or the single course coordinator before the examination begins and /or contact DE immediately if illness or misadventure occurs during the examination
- complete the appeal form and return within one week of the date of the examination
- provide evidence or supporting documentation e.g. a medical certificate and an appeal form to support the illness/ misadventure claim.

Appeal forms can be found in this booklet

For a scheduled assessment task the student must:

- inform the subject teacher and head teacher, year adviser or single course coordinator immediately and return an appeal with supporting evidence to explain the circumstances surrounding the illness and/or misadventure
- complete the appeal form and return within one week of the date of the assessment task

Once an Appeal form is received:

- a panel will be formed by the head teacher curriculum in consultation with the deputy principal to review the appeal and assessment task
- results of the appeal will be notified in writing to the student

Where the appeal is upheld the student will be provided with an alternate task or a new date for same task if this does not compromise assessment procedures. In exceptional circumstances, such as death of a family member, the students overall assessment mark should be based upon pro rata increases to weightings of assessments the student has completed to end with mark out of 100. Where an appeal is overturned the student will receive a zero determination for the task.

# Honesty in assessment

The honesty of students in completing assessment tasks, examinations and submitted works, and of teachers and others in guiding students, underpins the integrity of the Higher School Certificate. Throughout the assessment process, the highest level of honesty is required.

Each student's mark will be determined by the quality of the work produced by the student only. To demonstrate honesty, any component of a student's work that has been written, created or developed by others must be acknowledged in accordance with the Board's subject-specific documentation. Use or inclusion of material from other sources such as books, journals and electronic sources, including the internet, must be acknowledged in full. General teaching and learning does not require formal acknowledgement.

Dishonest behaviour carried out for the purpose of gaining unfair advantage in the assessment process constitutes malpractice, or cheating.

# **Malpractice**

All work presented in assessment tasks and external examinations (including submitted works and practical examinations) must be the students own. Malpractice, including plagiarism, could lead to a student receiving zero marks and may jeopardise their Year 11 results. Malpractice is an activity that allows a student to gain an unfair advantage over other students.

It includes, but is not limited to:

- copying someone else's work in part or in whole, and presenting it as their own
- using material directly from books, journals, CDs or the internet without reference to the source
- building on the ideas of another person without reference to the source
- buying, stealing or borrowing another person's work and presenting it as yourown
- submitting work that another person such as a parent, coach or subject expert has substantially contribute towards
- using words, ideas, designs or the workmanship of others in practical and performance tasks
   without appropriate acknowledgement
- paying someone to write or prepare material
- breaching school examination rules
- using non-approved aides during an assessment task
- contriving false explanations to explain work not handed in by the due date
- assisting another student to engage in malpractice.

# Consequences of malpractice

Where a teacher believes they have evidence of malpractice, including but not restricted to plagiarism, a letter outlining the suspected form of malpractice along with evidence will be sent to the supervisor and student. Information regarding any penalty applied will also be included.

Students have the right to appeal a malpractice determination if they believe they have acted with integrity. When submitting an appeal, students will be required to provide evidence that they did not breach any of the assessment task rules or take part in any form of malpractice. Such evidence might include but is not limited to providing documentation of and explaining the processes of the work, which might include study notes, diaries, journals, working plans or sketches, and/or progressive drafts to show the development of ideas.

# Unsatisfactory completion of a subject

Unsatisfactory completion of a subject is referred to as an "N" determination and when a student is in danger of receiving an "N" determination they will be notified by a warning letter.

If a student is not meeting the requirements of a subject and is in danger of receiving an "N" determination; their subject teacher will discuss with them how they can avoid an "N" determination.

A warning letter will be sent outlining what must be completed and the date for it to completed. When a warning letter is sent to a student it indicates how the student is not currently meeting the course requirements. It will also outline the work required for the student to complete and a reasonable timeframe to redeem themselves in that subject.

If a student receives a warning letter they should contact the teacher to discuss in detail what they need to do.

Where a minimum of two warning letters in a subject has been sent to a student and the work outlined in the letter is not completed, the warning letter will be recorded as unredeemed. This will be evidence used when considering an "N" determination.

If the student does not meet the agreed requirements by the end of Year 11, a recommendation for an "N" determination for that course will be given to the Principal.

If a student receives an "N" determination they have the right to appeal against the determination.

# Communicating school policy and procedures regarding assessment

DE provides for this in the following ways:

- distribution of the booklet "Year 11 Assessment policy and schedules" to all fulltime students and all schools with Year 11 students enrolled
- requesting that single course students are provided with a copy of their assessment schedule by their Supervisor at their home school
- requesting that single course students are informed of differences between the DE policy and the home school policy
- having teachers of each course provide course outlines and assessment details to all their students
- providing students undertaking compressed patterns of study with an adjusted assessment schedule to meet the timetable for completing the compressed course

# **Evaluating the school policy**

The Year 11 Assessment policy is evaluated annually by the curriculum head teacher, executive staff and the curriculum team. This evaluation includes the guidelines, procedures and lines of communication associated with its implementation.

# Responsibility of the student

It is the responsibility of the student to:

#### Complete all tasks

It is expected that students will complete all tasks, practice good scholarship with no sign of malpractice.

#### Keep informed

Students are to ensure that they keep all information regarding assessment tasks.

#### Complete tasks at the appointed time

It is a student's responsibility to complete an assessment task on or by the day it is due and post it as soon as possible. Alternate arrangements require prior agreement by their subject teacher.

# Request adjustments to assessment schedules where necessary

This may occur when assessment tasks are due on the same day in which case it is the student's responsibility to inform their teacher.

#### Report absence from tasks

Necessary documentation must be provided if a student is unable to submit a task at the appointed time.

#### Be aware of requirements

Students need to keep up to date with the NESA requirements for the award of the RoSA and the HSC

#### Follow their assessment schedules

Students must ensure they have a copy of the assessment schedule for each course they are studying and be fully aware of course requirements.

#### Be familiar with the school guidelines

Students are expected to be aware of the Southern Cross School Distance Education Year 11 Assessment Policy as detailed in this booklet.

#### Report and apply

The onus is on students to report and apply for Illness/misadventure where appropriate.

#### Seek advice

It is the student's responsibility to seek advice from the year adviser or the single course coordinator if there is a problem which has not been resolved satisfactorily within a course.

# Responsibility of the supervisor

It is the responsibility of the supervisor to:

- Support and encourage the student to engage in regular learning activities
- Know who are the student's teachers and year advisers
- Assists students as required
- Maintain and facilitate contact with teachers
- Ensure students have a copy of all relevant subject assessment guidelines and schedules
- Read and understand the assessment guidelines and seek clarification regarding assessment tasks
- Notify teachers if a student is away, ill or unable to engage in their learning and/or assessment activities
- Provide assistance with the organisation of learning materials and resources for the student
- Interpret and explain teacher instructions, feedback and comments
- Ensure students read assessment notifications and understand the requirements of the task and when tasks are due
- Return the assessment tasks to the teachers indicating the date of completion
- Ensure students are fully supervised for all tasks to be completed under exam conditions
- Inform Southern Cross School of Distance Education if the Year 11 exam schedule is not being followed and notify the dates the school will conduct the exams.
- Keep a record of receipt and postage of work and assessment tasks.

# Responsibility of the teacher

It is the responsibility of the teacher to:

- Establish a teaching program, in conjunction with their head teacher, which provides engaging learning experiences for their students
- Establish an assessment schedule that consists of 2 3 assessment activities, covering the full range of outcomes in that course, ensuring more than one outcome is addressed in each task
- Ensure that the types of assessment activities or tasks are appropriate to the objectives and outcomes being assessed
- Provide a variety of tasks and activities that use a range of assessment strategies
- Provide opportunities for students to display their achievements in different ways and to work in a range of situations
- Work together in planning teaching and learning activities and assessment and marking strategies
- Determine the weightings or relative importance of each activity
- Individualise and personalise the learning program for their students
- Monitor the engagement in learning of students and support students who are falling behind as well as sending warning letters if where appropriate
- Provide valuable and timely feedback to students
- Explicitly describe the expectations and requirements of the activity or task to the learner
- Collect performance information for each student from assessment activities and record in DEMS
- Record evidence of student achievement based on observations during teaching and learning as well as from assessment activities
- Assemble the information on each student from the assessment activities to provide an overall picture of the student's achievement
- Match, in consultation with the subject head teacher, the overall picture of each student's achievement to the most appropriate level as described by the common grade scale.
- Keep a range of work samples including assessment tasks, marking guidelines, student work and feedback as required by NESA.

# **Contacts for Assessment Advice**

Within the school:

#### Mr Danny Henman

Principal Southern Cross School of Distance Education

# **Ms Sharon Hodgson**

Deputy Principal Southern Cross School of Distance Education

#### Mr David Thick

Deputy Principal

#### **Ms Tiffeny Cox**

- Manager of assessment in DE including the School Policy and Year 11 Assessment Program and Procedures to be followed
- Provides advice on subject selections, assessment policy and its implementation
- Appeals
- Provides access to subject guidelines, syllabuses, NESA assessment guidelines.

# **Mrs Michelle Dowling**

- Single Course Coordinator
- NESA Administrator
- NESA contact regarding specific problems.

#### Outside the school:

#### **Board of Studies**

NESA Liaison Officer phone: 02 66 593 274 fax: 02 66 593 275

Please note:

#### Head Teachers are:

- Responsible for own faculty assessment implementation.
- Available to discuss problems related to tasks which cannot be resolved with teacher.

Remember, the student's teacher is usually the first person to contact for assistance with any problems that you may encounter.

# Forms



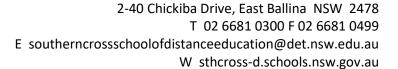
# Application for extension of time for an assessment task

Student name:	_
Subject:	
Home school (if applicable):	_
Contact number(s):	_
l,forn	nally request an extension of time for:
Task No:Subject:	
Nature of task:	
Which is due on:	
	· ·
Reason:	
Student's Signature	Date:
Supervisor's Signature:	Date:
OR	
☐ Request received via phone call and form co	ompleted by
	(teacher/ year adviser) on behalf of student.
Signature:	Date:



# Decision for extension of time for an assessment task

Teacher to complete:		
Student name:		
Subject:		
Home school (if applicable):		
☐ Not supportive of extension request		
Reason:		
☐ Support for extension request Reason:		
New Due Date:		
Teacher's Signature:	Date:	
Head Teacher to complete:		
☐ Approval has not been granted		
☐ Approval is given for the extension to be granted		
Reason:		
Head Teacher's Signature:	Date:	





# Appeal against assessment task determinations

Student name.	
Subject:	
Home school (if applicable):	
Contact number(s)	_
Appeal details:	
Assessment task No:	
Assessment task details:	
Evidence and reasons for appeal:	
I declare that all the information I have provided is true.	
Student's signature:	Date:
Supervisor's signature:	Date <sup>.</sup>

# Blank page



# **Malpractice determination appeal**

Student name:		
Subject:		
Home school (if ap	plicable): _	
Contact number(s)	Contact number(s):	
Appeal details:		
Assessment task	Date	Reason for appeal
Supporting docume	entation at	tached:
□ Stu	dy notes	
□ Sup	pervisor's s	tatement providing evidence that refutes malpractice claim
□ Oth	ier (e.g. sta	atutory declaration) please specify:
I declare that all the information I have provided is true.		
Student's signature:Date:		Date:
Supervisor's signa	ture:	Date:



# Supervisor's statement Malpractice determination appeal

Supervisor name:	_
Position:	_
Student name:	_
Home school (if applicable):	_
Contact number:	or
Please fully record your evidence that refutes malpractice claim.	Please attach any
supporting documentation.	
I declare that all the information I have provided is true.	
Supervisor's signature:	Date:



# Illness/misadventure appeal

	Student name:			
	Subject:			
	Home school (if applicable):			
	Contact number(s)	:	•	
	Appeal details:			
	Assessment task	Dat	е	Reason for appeal
	Supporting docum	entat	ion at	tached:
				cal certificate
			-	rvisors statement r (e.g. statutory declaration )- please specify:
S	student appeal:			
	I have read and ur	ders	tood t	he assessment policy.
	I consider that my	asse	ssmei	nt task performance was affected by illness or unforeseen
	misadventure.			
	I declare that all th	e info	ormati	on I have provided is true.
	Student's signature	e:		Date:



# Supervisor's statement Illness/misadventure appeal

Supervisor name:	
Position:	
Student name:	
Subject:	
Home school (if applicable):	
Contact number(s):	
Did the student report illness/misadventure prior	to attempting the task? Yes or No (please circle)
Please fully record your observations or understa	anding of the illness/misadventure suffered by
the student.	
I consider that the student's assessment task pe	
unforeseen misadventure.	
I declare that all the information I have provided	is true.
Supervisor's signature:	Date:



# Non-serious attempt determination appeal

Student name:
Subject:
Home school (if applicable):
Contact number(s):
Evidence to support that a serious attempt was made during the examination:
Supporting documentation attached:
□ study notes
☐ Supervisor's statement providing evidence that refutes non-serious attempt determination
☐ Other (e.g. statutory declaration ) please specify:
I declare that all the information I have provided is true.
Student's signature:Date:



# Supervisor's statement Non-serious attempt determination appeal

Supervisor name:
Position:
Student name:
Subject:
Home school (if applicable):
Contact number(s):
Please fully record your evidence that refutes malpractice claim. Please attach any supporting
documentation.
I declare that all the information I have provided is true.
Supervisor's signature:Date:



2-40 Chickiba Drive, East Ballina NSW 2478 T 02 6681 0300 F 02 6681 0499 E southerncrossschoolofdistanceeducation@det.nsw.edu.au W sthcross-d.schools.nsw.gov.au

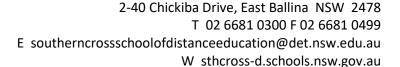
# **Higher School Certificate Non-Completion of Course Determination**

# Student Appeal Form

This form should be completed only if the student feels that he/she has met the NSW Education Standards Authority (NESA) course completion requirements, as detailed in the Principal's Determination Form, and is requesting a school review of the decision to issue the determination(s) of non-completion of course requirements.

If submitting an appeal, this form is to be completed and signed by the student and the parent/guardian (if student is under 18 years of age)

parent/guardian (if student is under 18 years of age)				
Student Name:				
Student Number:				
School Name:				
Student's Home Address:				
In lodging an appeal, you are asking the school to reconsider the determination of non-completion of course requirements in a course consultation with your class teacher or the Head Teacher of the couperformance in the course and give consideration to your stateme. The Principal will decide whether there is sufficient evidence to chall wish to have the school reconsider his/her decision to issue me a non-completion of course requirements in the following course(s):	se. The Principal, in ourse, will review your nt in support of your appeal. ange the original determination.			
Course Name				
(Please list Extension courses separately)				





# Student statement in support of appeal

You need to detail how you have completed all NESA course completion requirements and include any evidence to support your appeal. You should refer to any warning letters you have been sent and provide details of tasks/assignments you may now have completed.

If you are appealing in a number of courses you need to name and comment on each course separately. Additional pages may be attached if you are appealing in more than three courses or if more space is needed.

My appeal is based on the following grounds:			
Course:			
Course:			
Course:			
Student's Signature:	Date:		
arent/Guardian's Signature:	Date:		
f student is under 18 years of age)			

# **Assessment Schedules for full-time courses**



Exact dates for tasks will be given to students in writing at least 10 school days prior to the task.

# **Aboriginal Studies**

Component	Assessment 1	Assessment 2	Assessment 3	Weighting
Description	Aboriginality and the Land - extended response	Local Community Case Study	Yearly exam All topics	
Timing	Term 1 Week 10 31 March 2021	Term 2 Week 8 9 June 2021	Term 3 Week 9-10 as per exam timetable	
Outcomes	1.2, 2.1, 2.2, 3.2, 4.1, 4.2, 4.3	1.1, 1.2, 1.3, 2.3 3.1, 4.1, 4.2, 4.3	1.1, 1.2, 1.3, 2.1, 2.2, 3.1, 3.2, 3.3, 4.1, 4.2, 4.3, 4.4	
Total value	30	40	30	100

# Agriculture

Component	Task 1	Task 2	Task 3	Weighting
Description	Bean growth vs Fertiliser type Experimental Research	Farm case study report	Yearly Exam	
Timing	Term 2 Week 2	Term 2 Week 8	Term 3 Week 9-10 As per exam timetable	
Knowledge and understanding of course content	10	20	10	40
Skills in Working Scientifically	20	20	20	60
Total value	30	40	30	100

### **Ancient History**

Component	Task 1	Task 2	Task 3	Weighting
Description	Historical investigation	Source based task	Yearly Exam	
Timing	Term 2 Week 4	Term 3 Week 4	As per exam timetable	
Outcomes	AH11-2 AH11-5 AH-6 AH11-7 AH11-8 AH11- 9	AH11-3 AH11-4 AH11-6 AH11-7 AH11-9	AH11-1 AH11-2 AH11-6 AH11-9	
Knowledge and understanding of course content	5	10	20	35
Historical skills in the analysis and evaluation of sources and interpretations	5	5	5	15
Historical inquiry and research	10			10
Communication of historical understanding in appropriate forms	10	15	15	40
Total value	30	30	40	100

# Biology

Component	Task 1	Task 2	Task 3	Weighting
Description	Research	Depth study	Exam	
Timing	Term 1 Week 10	Term 2 Week 10	Term 3 Week 9-10 as per Exam timetable 2021	
Knowledge and understanding of course content	15	10	15	40
Skills in Working Scientifically	15	30	15	60
Total value	30	40	30	100

### **Business Studies**

Component	Task 1	Task 2	Task 3	Weighting
Description	Nature of Business & Business Management: Case Study	Business Planning: Business Plan	All topics Final Exam	
Timing	19 May 2021	18 August 2021	Late Term 3 as per Exam timetable 2021	
Outcomes	P1, P2, P3, P4, P5, P6, P7, P8	P7, P8, P9, P10	All course outcomes	
Knowledge and understanding of course content	10	5	25	40
Stimulus-based skills	10	5	5	20
Inquiry and research	5	15		20
Communication of business information, ideas and issues in appropriate forms	10	5	5	20
Total value	35	30	35	100

# Chemistry

Component	Task 1	Task 2	Task 3	Weighting
Description	Depth study- Models	Depth study- Practical and report	Exam	
Timing	Term1 Week 11	Term 2 Week 10	Term 3 Week 9-10 as per Exam timetable 2021	
Knowledge and understanding of course content	15	10	15	40
Skills in Working Scientifically	15	30	15	60
Total value	30	40	30	100

### **Community and Family Studies**

Components	Task 1	Task 2	Task 3	Weighting
Description	Resource Management	Case Study Individual and groups	Yearly exam Cores 1-3	
Timing	Term 1 Week 9	Term 2 Week 9	Term 3 Week 9 - 10	
Outcomes	P1.1, P1.2, P3.2, P4.1, P4.2, P5.1, P6.1	P1.2, P2.1, P2.3, P3.2, P4.1, P4.2 P6.2	P1.1 – 6.2	
Knowledge and understanding of course content	10	15	15	40
Skills in critical thinking, research methodology, analysing and communicating	15	20	25	60
Total value	25	35	40	100

#### Dance

Component	Task 1	Task 2	Task 3	Weighting
Description	Dance technique and performance quality in a class situation	Presentation of student's own composed work + 300 word rationale and interview	Written Exam	
Timing	Term 1 Week 5	Term 2 Week 5	Term 3 Week 9	
Outcomes	P1.1 – P1.4, P3.1 – P3.7	P1.1 – P1.4, P2.1 – P2.6	P4.1 – P4.5	
Syllabus Component Core Performance	Practical			40
Core Composition		Practical		30
Core Appreciation			Exam	30
Total value	40	30	30	100

# **Design and Technology**

Component	Task 1	Task 2	Task 3	Weighting
Description	Design project 1 and folio	Design project 2 and folio	Exam	
Outcomes	P1.1, 4.1, 4.2, 4.3, 5.1, 5.2, 5.3, 6.2	P2.1, 3.1, 4.1, 4.2, 4.3, 5.1, 5.2, 5.3, 6.2	P1.2, 2.1, 2.2, 3.1, 4.3, 6.1	
Timing	Term 2 Week 5 20 May 2021	Term 3 Week 8 9 September 2021	Term 3 Week 9/10	
Knowledge and understanding of course content	15	10	15	40
Knowledge and skills in designing, managing, producing and evaluating design projects	20	30	10	60
Total value	35	40	25	100

#### **Driver Education**

Component	Task 1	Task 2	Task 3	Weighting
Task date	Term 1 Week 9	Term 2 Week 8	Term 3 Week 10	
Task type	Presentation	Research	Written report	
Content	Module 1 and 2 Getting a License and keeping it Website analysis	Module 3 and 4 Support group awareness Behaviours and attitudes	Module 5 and 6 Drink driving and drug driving Speed kills	
Outcomes	1.1, 1.3, 2.1, 2.2, 2.3	3.1, 3.2, 4.1, 4.2, 4.4, 4.5	5.1 – 5.5 6.1 – 6.5	
Knowledge and Understanding of course content	10	15	15	40
Skills in critical thinking, research, analysing and communication	20	20	20	60
Total value	30	35	35	100

#### **Earth & Environmental Science**

Component	Task 1	Task 2	Task 3	Weighting
Description	Research	Depth study	Exam	
Timing	Term 2 Week 2	Term 3 Week 1	Term 3 Week 10	
Knowledge and understanding of course content	15	10	15	40
Skills in Working Scientifically	15	30	15	60
Total value	30	40	30	100

#### **Economics**

Component	Task 1	Task 2	Task 3	Weighting
Description	Research and report: Comparing Economies	Website analysis and report: The role of the Reserve Bank of Australia	Final Exam All topics	
Timing	Term 1 Week 10 29 March 2021	Term 2 Week 10 21 June 2021	Term 3 as per Exam timetable 2021	
Outcomes	P1, P2, P5, P7, P10, P12	P1, P3, P5, P7, P8, P9, P10, P12	All course outcomes	
Knowledge and understanding of course content	10	5	25	40
Stimulus-based skills		10	10	20
Inquiry and research	10	10		20
Communication of economic information, ideas and issues in appropriate forms	10	5	5	20
Total value	30	30	40	100

# **Engineering Studies**

Component	Task 1	Task 2	Task 3	Weighting
Description	Braking Systems Engineering Report	Biomedical Engineering Report	Year 11 Exam	
Timing	Term 2 Week 9	Term 3 Week 6	Term 3 As per Exam timetable	
Outcomes:	P1.2, 2.2, 3.2, 4.1, 4.3, 5.2, 6.1	P1.2, 2.2, 3.2, 4.1, 4.3, 5.2, 6.1	P1.1, 1.2, 3.1, 3.3, 4.2, 4.3	
Knowledge and understanding of course content	15	15	30	60
Knowledge and skills in research, problem solving and communication related to engineering practice	15	15	10	40
Total value	30	30	40	100

### **English Advanced**

Component	Task 1	Task 2	Task 3	Weighting
Description	Common Module: Reading to Write: Activating Agency Poetry/Drama/Film/Non- Fiction	Module A: Narratives that Shape our World: Documentary	Yearly Exam Poetry, Film, Shakespeare, Novel	
Assessment Schedule	Creative composition and reflection	Multimodal	Exam	
Timing	Term 1: Week 10	Term 2:Week 10	Term 3: Weeks 9 & 10	
Outcomes	ENA11-1, ENA11-5, ENA11-9	ENA11-2, ENA11-6, ENA11-8	ENA11-3, ENA11-4, ENA11-6, ENA11-7	
Total value	40	30	30	100

### **English Extension**

Component	Task 1	Task 2	Task 3	Weighting
Description	Composition and Evaluation	Research project: multimodal tutorial	Yearly exam: Composition and Critical Responses	
Timing	Term 1, week 10	Term 2 week 9	Term 3 week 10	
Outcomes	3, 6	1, 4, 6,	2, 3, 5, 6	
Total value	30	30	40	100

### **English Standard**

Component	Task 1	Task 2	Task 3	Weighting
Description	Common Module: Reading to Write: Activating Agency Drama/Film/Poetry/Non- Fiction	Module A: Contemporary Possibilities Film	Poetry, Film, Drama, Novel	
Assessment Schedule	Composition and reflection	Multimodal	Yearly Exam	
Timing	Term 1 Week 10	Term 2: Week 9	Term 3: Weeks 9 & 10	
Outcomes	1, 5, 9	2, 6, 8	3, 4, 6, 7	
Assessment Schedule	Task 1: Portfolio of works: in process & reflection	Portfolio of works: in process	Exam	
Total value	40	30	30	100

### **English Studies**

Component	Task 1	Task 2	Task 3	Weighting
Description	Multimodal presentation Mandatory Module: Achieving Through English	Critical response Digital Worlds	Collection of classwork All modules	
Timing	Term 1 Week 8 17 March 2021	Term 2 Week 8 9 June 2021	Term 3: Weeks 7 25 August 2021	
Outcomes	ES11-1, ES11-2, ES11-3, ES11-4, ES11-5, ES11-6 ES11- 7, ES11-8	ES11-1, ES11-2, ES11-5, ES11-10	ES11-4, ES11-5, ES11-7, ES11-9, ES11-10	
Knowledge and understanding of course content	20	10	20	50
Skills in:	20	10	20	50
Total value	40	40	20	100

# **Exploring Early Childhood**

Component	Task 1	Task 2	Task 3	Weighting
Description	Prenatal to Newborn: Written report	Positive behaviour in young children: Research and written report	Exploring Early Childhood: Year 11 exam	
Outcomes:	1.1, 1.2, 1.3, 1.5, 2.1, 5.1, 6.2	1.4, 2.4, 3.1, 4.1, 4.2, 6.2	1.1, 1.2, 1.3, 1.4, 1.5, 2.1, 2.2, 2.3, 2.4, 2.5, 3.1, 4.1, 5.1, 6.1, 6.2	
Timing	Term 1 Week 9	Term 2 Week 7	Term 3 Week 9	
Total value	30	40	30	100

# **Financial Management**

Component	Task 1	Task 2	Task 3	Weighting
Description	'Setting yourself up' Portfolio	Managing Finances Interview & report	How Money Smart are you? Exam	
Timing	Term 2 Week 2 26 April 2021	Term 2 Week 9 14 June 2021	Term 3 Week 8 30 August 2021	
Outcomes	1.1, 1.2, 1.3, 1.4, 1.5, 1.6, 2.2, 2.3, 2.5	1.1, 1.4, 1.6, 2.4, 5.1, 5.2	All course outcomes	
Knowledge and Understanding of course content	5	5	30	40
Stimulus based skills	5	5	5	15
Inquiry and Research	15	10		25
Communication	10	10		20
Total value	35	30	35	100

### Food Technology

Component	Task 1	Task 2	Task 3	Weighting
Description	Research design project. Food availability and selection	Research and practical. Nutrition	Research and experimentation Food quality	
Outcomes	P1.1, P1.2, P4.2	P2.1, P3.1, P3.2, P4.3, P5.1	P2.2, P3.2, P4.1, P4.4	
Timing	Term 1 week 10 31 March 2021	Term 2 week 8 9 June 2021	Term 3 week 7 1 September 2021	
Knowledge and understanding of food technology	5	5	10	20
Skills in researching, analysing, and communicating food issues	10	10	10	30
Skills in experimenting with preparing food by applying theoretical concepts		10	20	30
Skills in designing, implementing and evaluating solutions of food situations	10	10		20
Total value	25	35	40	100

### French Beginners

Component	Task 1	Task 2	Task 3 Yearly Exam	Weighting
Timing	Term 2 Week 5/6	Term 2 Week 8/9	Term 3 Week 8/9	
Skill area	S, W	L, R	S, L, R, W	
Outcome	1.1, 1.2, 1.3, 1.4, 3.1, 3.2, 3.3	2.1, 2.2, 2.4	1.1, 1.2, 1.3, 1.4, 2.1, 2.2, 2.4, 2.5, 3.1, 3.2, 3.3	
Speaking (S)	15		5	20
Listening (L)		15	15	30
Reading (R)		15	15	30
Writing (W)	15		5	20
Total value	30	30	40	100

### **French Continuers**

Component	Task 1	Task 2	Task 3 Yearly Exam	Weighting
Timing	Term 2 Week 3/4	Term 2 Week 8/9	Term 3 Week 8/9	
Skill area	S, R	L, W	S, L, R, W	
Outcome	1.2, 2.1, 2.2, 2.3, 3.1	2.1, 2.2, 2.3, 3.1, 3.4, 3.5	1.1, 1.2, 1.3, 1.4, 2.1, 2.2, 2.3, 3.1, 3.3, 3.4, 3.5, 3.6	
Speaking (S)	15		5	20
Listening (L)		15	15	30
Reading (R)	15		15	30
Writing (W)		15	5	20
Total value	30	30	40	100

### Geography

Component	Task 1	Task 2	Task 3	Weighting
Description	Biophysical Environments - Case Study	Senior Geography Project - Fieldwork and research project	Final Exam	
Timing	Term 1 Week 8 19 March 2021	Term 3 Week 4 6 August 2021	Term 3 2021 Exam Week as per exam timetable	
Outcomes	P1, P2, P3, P4, P6.	P7, P8, P9, P11, P12.	All course outcomes	
Knowledge and understanding of course content	10	10	20	40
Geography tools and skills		10	10	20
Geography inquiry and research, including fieldwork	10	10		20
Communication of geographical information, ideas and issues in appropriate forms	5	5	10	20
Total value	25	35	40	100

### **German Beginners**

Component	Task 1	Task 2	Task 3 Yearly Exam	Weighting
Timing	Term 2 Week 5/6	Term 2 Week 8/9	Term 3 Week 8/9	
Skill area	S, W	L, R	S, L, R, W	
Outcome	1.1, 1.2, 1.3, 1.4, 3.1, 3.2, 3.3	2.1, 2.2, 2.4	1.1, 1.2, 1.3, 1.4, 2.1, 2.2, 2.4, 2.5, 3.1, 3.2, 3.3	
Speaking (S)	15		5	20
Listening (L)		15	15	30
Reading (R)		15	15	30
Writing (W)	15		5	20
Total value	30	30	40	100

### **German Continuers**

Component	Task 1	Task 2	Task 3 Yearly Exam	Weighting
Timing	Term 2 Week 3/4	Term 2 Week 8/9	Term 3 Week 8/9	
Skill area	S, R	L, W	S, L, R, W	
Outcome	1.2, 2.1, 2.2, 2.3, 3.1	2.1, 2.2, 2.3, 3.1, 3.4, 3.5	1.1, 1.2, 1.3, 1.4, 2.1, 2.2, 2.3, 3.1, 3.3, 3.4, 3.5, 3.6	
Speaking (S)	15		5	20
Listening (L)		15	15	30
Reading (R)	15		15	30
Writing (W)		15	5	20
Total value	30	30	40	100

### Indonesian Beginners

Component	Task 1	Task 2	Task 3 Yearly Exam	Weighting
Timing	Term 2 Week 5/6	Term 2 Week 8/9	Term 3 Week 8/9	
Skill area	S, W	L, R	S, L, R, W	
Outcome	1.1, 1.2, 1.3, 1.4, 3.1, 3.2, 3.3	2.1, 2.2, 2.4	1.1, 1.2, 1.3, 1.4, 2.1, 2.2, 2.4, 2.5, 3.1, 3.2, 3.3	
Speaking (S)	15		5	20
Listening (L)		15	15	30
Reading (R)		15	15	30
Writing (W)	15		5	20
Total value	30	30	40	100

### **Indonesian Continuers**

Component	Task 1	Task 2	Task 3 Yearly Exam	Weighting
Timing	Term 2 Week 3/4	Term 2 Week 8/9	Term 3 Week 8/9	
Skill area	S, R	L, W	S, L, R, W	
Outcome	1.2, 2.1, 2.2, 2.3, 3.1	2.1, 2.2, 2.3, 3.1, 3.4, 3.5	1.1, 1.2, 1.3, 1.4, 2.1, 2.2, 2.3, 3.1, 3.3, 3.4, 3.5, 3.6	
Speaking (S)	15		5	20
Listening (L)		15	15	30
Reading (R)	15		15	30
Writing (W)		15	5	20
Total value	30	30	40	100

# **Industrial Technology - Electronics Technologies**

Component	Task 1	Task 2	Task 3	Weighting
Description	Design project 1 and folio	Design project 2 and folio	Exam	
Timing	Term 2 week 5	Term 3 week 8	Term 3 week 9-10	
Outcomes	P1.1, 4.1, 4.2, 4.3, 5.1, 5.2, 5.3, 6.2	P2.1, P3.1, P4.1, P4.2, P4.3, P5.1, P5.2, P5.3, P6.2	P1.1, P2.1, P2.2, P3.1, P4.3, P6.1,	
Knowledge and skills in designing and producing	25	25		50
Presentation of research	10	15		25
Test type task			25	25
Total value	35	40	25	100

# Industrial Technology – Multimedia Technologies

Component	Task 1	Task 2	Task 3	Weighting
Description	Industry case study	Year 11 project	Year 11 Exam	
Timing	Term 1 week 10	Term 3 week 6	Term 3 week 9-10	
Outcomes	P1.1, P1.2, P5.1, P7.1, P7.2	P2.1, P3.1, P3.2, P4.1, P4.2, P4.3, P5.2	P1.2, P2.1, P6.1, P6.1, P7.2	
Knowledge and understanding of the course content	10	10	20	40
Knowledge and skills in the management, communication and production of projects	10	30	20	60
Total value	20	40	40	100

### **Information Processes and Technology**

Component	Task 1	Task 2	Task 3	Weighting
Nature of task	Case Study	Practical Task	Yearly Exam	
Timing	Term 1 Week 11	Term 2 Week 7	Term 3 Weeks 9–10	
Outcomes	P1.1,P1.2, P2.1, P2.2, P3.1, P4.1	P3.1, P5.1, P6.1, P6.2, P7.1, P7.2	P1.1,P1.2, P2.2, P3.1, P4.1, P5.1,P6.1,P6.2, P7.1,P7.2	
Knowledge and understanding of course content	15	25	20	60
Knowledge and skills in the design and development of information systems	15	5	20	40
Total value	30	30	40	100

### **Investigating Science**

Component	Task 1	Task 2	Task 3	Weighting
Description	Research task	Depth study	Exam	
Timing	Term 1 Week 9	Term 2 Week 9	Term 3 week 9	
Knowledge and understanding of course content	15	10	15	40
Skills in working scientifically	15	30	15	60
Total value	30	40	30	100

### Italian Beginners

Component	Task 1	Task 2	Task 3 Yearly Exam	Weighting
Timing	Term 2 Week 5/6	Term 2 Week 8/9	Term 3 Week 8/9	
Skill area	S, W	L, R	S, L, R, W	
Outcome	1.1, 1.2, 1.3, 1.4, 3.1, 3.2, 3.3	2.1, 2.2, 2.4	1.1, 1.2, 1.3, 1.4, 2.1, 2.2, 2.4, 2.5, 3.1, 3.2, 3.3	
Speaking (S)	15		5	20
Listening (L)		15	15	30
Reading (R)		15	15	30
Writing (W)	15		5	20
Total value	30	30	40	100

#### **Italian Continuers**

Component	Task 1	Task 2	Task 3 Yearly Exam	Weighting
Timing	Term 2 Week 3/4	Term 2 Week 8/9	Term 3 Week 8/9	
Skill area	S, R	L, W	S, L, R, W	
Outcome	1.2, 2.1, 2.2, 2.3, 3.1	2.1, 2.2, 2.3, 3.1, 3.4, 3.5	1.1, 1.2, 1.3, 1.4, 2.1, 2.2, 2.3, 3.1, 3.3, 3.4, 3.5, 3.6	
Speaking (S)	15		5	20
Listening (L)		15	15	30
Reading (R)	15		15	30
Writing (W)		15	5	20
Total value	30	30	40	100

# Japanese Beginners

Component	Task 1	Task 2	Task 3 Yearly Exam	Weighting
Timing	Term 2 Week 5/6	Term 2 Week 8/9	Term 3 Week 8/9	
Skill area	S, W	L, R	S, L, R, W	
Outcome	1.1, 1.2, 1.3, 1.4, 3.1, 3.2, 3.3	2.1, 2.2, 2.4	1.1, 1.2, 1.3, 1.4, 2.1, 2.2, 2.4, 2.5, 3.1, 3.2, 3.3	
Speaking (S)	15		5	20
Listening (L)		15	15	30
Reading (R)	15		15	30
Writing (W)		15	5	20
Total value	30	30	40	100

### **Japanese Continuers**

Component	Task 1	Task 2	Task 3 Yearly Exam	Weighting
Timing	Term 2 Week 3/4	Term 2 Week 8/9	Term 3 Week 8/9	
Skill area	S, R	L, W	S, L, R, W	
Outcome	1.2, 2.1, 2.2, 2.3, 3.1	2.1, 2.2, 2.3, 3.1, 3.4, 3.5	1.1, 1.2, 1.3, 1.4, 2.1, 2.2, 2.3, 3.1, 3.3, 3.4, 3.5, 3.6	
Speaking (S)	15		5	20
Listening (L)		15	15	30
Reading (R)	15		15	30
Writing (W)		15	5	20
Total value	30	30	40	100

### **Legal Studies**

Component	Task 1	Task 2	Task 3	Weighting
Description	The Legal System: Research and Response task.	The individual and the law: Research and extended response task	Final Exam	
Timing	Term 1 Week 10 29 March 2021	Term 2 Week 8 21 June 2021	Term 3 as per Exam timetable	
Outcomes	P1, P2, P3, P4, P6, P9	P1, P4, P5, P7, P8, P9.	P1, P2, P3, P4, P5, P6, P7, P9, P10.	
Knowledge and understanding of course content	5	5	30	40
Analysis and evaluation	10	10		20
Inquiry and research	10	10		20
Communication of legal information, issues and ideas in appropriate forms	5	5	10	20
Total value	30	30	40	100

### **Marine Studies**

Component	Task 1	Task 2	Task 3	Task 4	Task 5	Weighting
		Diagram for Core 4 Humans in water	Core 5 marine and maritime	for Module 15,	Practical and report for Module 14, Anatomy and physiology of marine creatures	
Timing	With title page 6	With title page 10		With title page 18	With title page 21	
		1.3, 2.3, 3.1, 3.2, 3.3, 3.4, 4.1, 5.3			1.1, 2.1, 2.3, 4.2, 5.3	
Knowledge and understanding of course content	15	5	10	5	15	50
Skills outcomes and content	5	5	10	15	15	50
Total value	20	10	20	20	30	100 (2 unit) 50 (1 unit)

#### **Mathematics Advanced**

Component	Task 1	Task 2	Task 3	Weighting
Description	Open Book Test Algebraic Techniques & Equations	Assignment Functions & Trigonometry	Exam All topics	
Timing	Term 1 Week 8 2021	Term 2 Week 9 2021	Term 3 Week 9 - 10 2021	
Outcomes	MA11.1, MA11.2, MA11.8, MA11.9	MA11.1, MA11.2, MA11.3, MA11.8, MA11.9	MA11.1, MA11.2, MA11.3, MA11.4, MA11.5, MA11.6, MA11.7, MA11.8, MA11.9	
Understanding, Fluency and Communicating	15	15	20	50
Problem Solving, Reasoning and Justification	15	15	20	50
Total value	30	30	40	100

# **Mathematics Extension 1**

Component	Task 1	Task 2	Task 3	Weighting
Description	Open Book Test Permutations & Combinations Equations	Assignment Polynomials & Inverse Functions	Year 11 Exam All topics	
Timing	Term 1 Week 10	Term 2 Week 10	Term 3 Week 8- 9	
Outcomes	ME11.1, ME11.2, ME11.5, ME11.6, ME11.7	ME11.1, ME11.2, ME11.6, ME11.7	ME11.1, ME11.2, ME11.3, ME11.4, ME11.5, ME11.6, ME11.7	
Understanding, Fluency and Communicating	15	15	20	50
Problem Solving, Reasoning and Justification	15	15	20	50
Total value	30	30	40	100

#### **Mathematics Standard**

Component	Task 1	Task 2	Task 3	Weighting
Description	Open Book Assessment Test Topics covered: Earning and managing money, Formulae and Equations and Units of Measurement	Open Book Assessment Task Topics covered: Probability, Measurement, Linear Relationships and Data	Year 11 Exam All topics covered	
Timing	Term 1 Week 9	Term 2 Week 8	Term 3 Week 8- 9	
Outcomes	11.1, 11.2, 11.3, 11.4, 11.5, 11.6, 11.9, 11.10	11.2, 11.6, 11.7, 11.8, 11.9, 11.10	11.1, 11.2, 11.3, 11.4, 11.5, 11.6, 11.7, 11.8, 11.9, 11.10	
Understanding, Fluency and Communicating	15	15	20	50
Problem Solving, Reasoning and Justification	15	15	20	50
Total value	30	30	40	100

### **Modern History**

Component	Task 1	Task 2	Task 3	Weighting
Description	Historical investigation	Source-based task	Yearly Exam	
Timing	Term 1 Week 9	Term 2 Week 6	As per exam timetable	
Outcomes	MH11-2, MH11-3, MH11-6, MH11-8, MH11-9	MH11-4, MH 11-6, MH11-7, MH11-8, MH11- 10	MH11-1, MH11-3, MH11- 4, MH11-5, MH11-9	
Knowledge and understanding of course content	10	5	25	40
Historical skills in the analysis and evaluation of sources and interpretations	10	5	5	20
Historical inquiry and research	10	10		20
Communication of historical understanding in appropriate forms		10	10	20
Total value	30	30	40	100

### Music 1

Component	Task 1	Task 2	Task 3	Weighting
Description	Viva Voce and Aural Analysis Topic 1 Presentation and written summary of viva voce, with aural question and response based in excerpt discussed in viva voce	Composition Portfolio Topic 2 Composition or arrangement, relevant to chosen topic	Performance and Aural Analysis Topic 3 Solo or ensemble performance and summary.	
Timing	Term 1 Week 10	Term 2 Week 9	Term 3 Week 4/5	
Outcomes	P2, 3, 5, 6, 8	P3, 7, 8	P1, 2, 5, 6, 8	
Performance			25	25
Composition		25		25
Musicology	25			25
Aural	10		15	25
Total value	35	25	40	100

### Music 2

Component	Task 1	Task 2	Task 3	Weighting
Description	Presentation of Performance with background research Mandatory topic Music 1600–1900 and additional Topic Solo and/or ensemble performance of two pieces, one from the mandatory topic and one from the additional topic, with background research of performance repertoire with reference to musicological focus within the topics.	Submission of Composition Portfolio and Aural Analysis Mandatory topic Music 1600–1900 and additional Topic Composition portfolio with aural analysis of contrasting works with reference to the concepts of music and compositional techniques.	Musicology and Aural Skills Task Mandatory topic Music 1600–1900 Short rhythmic and melodic notation exercises and short responses to set aural excerpt and unseen scores.	
Timing	Term 2 Week 4	Term 3 Week 3	As per Exam timetable	
Outcomes	P3, 4, 5, 6, 7, 8, 9	P2, 3, 4, 5, 6	P2, 5, 6, 7	
Performance	25			25
Composition		25		25
Musicology	10		15	25
Aural		10	15	25
Total value	35	35	30	100

#### **PDHPE**

Components	Task 1	Task 2	Task 3	Weighting
Task date	Term 2 week 8	Term 3 week 6	Term 3 Exam period	
Task type	Research report	Written report	Year 11 Exam	
Content	Core 1 Better health for individuals / Option 1 First Aid	Core 2 The body in motion / Option 3 Fitness choices	All topics	
Outcomes	P1 – P6, P12, P15, P16	P5-P11, P10, P15, P16, P17	P1 – P17	
Knowledge and Understanding of course content	12	12	16	40
Skills in critical thinking, research, analysing and communicating	18	18	24	60
Total value	30	30	40	100

# Photography Video & Digital Imaging

Component	Task 1	Task 2	Task 3	Weighting
Description	Photographic Making 1 & Journal	Photographic Making 2 & Journal plus historical and critical study	Exam	
Timing	Term 1 Week 9	Term 1 Week 6	Term 3 Week 9 (during Exam timetableod)	
Outcomes	M 1-6	M 1 – 6 CH 1 - 5	M 1 – 6 CH 1 - 5	
Artmaking – photographic practice	40	30		70
Art criticism and Art history		10	20	30
Total value	40	40	20	100

# **Physics**

Component	Task 1	Task 2	Task 3	Weighting
Description	Practical investigation	Depth study – Practical and report	Yearly Exam	
Timing	Term1 Week 10	Term 3 Week 2	Term 1 Week 9/10	
Knowledge and understanding of course content	15	10	15	40
Skills in Working Scientifically	15	30	15	60
Total value	30	40	30	100

# **Society and Culture**

Component	Task 1	Task 2	Task 3	Weighting
Description	The Social and Cultural World Oral Presentation	Personal and Social Identity Cross Generational Study	Final Exam All topics	
Timing	Term 1 Week 9 26 March 2021	Term 2 Week 9 18 June 2021	Term 3 Week 8 2021	
Outcomes	P1, P2, P3, P6, P7, P8, P10	P3, P5, P6, P9, P10, P11	P1, P2, P3, P4, P5, P6, P7, P8, P10	
Knowledge and understanding of course content	15	15	20	50
Application and evaluation of social and cultural research methods	15	10	5	30
Communication of information, ideas and issues in appropriate forms	5	10	5	20
Total value	35	35	30	100

### **Software Design and Development**

Component	Task 1	Task 2	Task 3	Weighting
Nature of task	Problem Solving Presentation	Practical Project	Yearly Exam	
Timing	Term 2 Week 2	Term 3 Week 2	Term 3 Week 9–10	
Outcomes assessed	P1.3, P3.1, P4.1, P4.2, P4.3, P5.2	P1.2, P3.1, P4.2, P4.3, P5.1, P5.2, P6.2, P6.3	P1.1, P1.2, P1.3, P2.1, P2.2, P3.1, P4.1, P4.3, P5.2, P6.1	
Knowledge and understanding of course content	10	10	30	50
Knowledge and skills in the design and development of software solutions	10	30	10	50
Total value	20	40	40	100

# Spanish Beginners

Component	Task 1	Task 2	Task 3 Yearly Exam	Weighting
Timing	Term 2 Week 5/6	Term 2 Week 8/9	Term 3 Week 8/9	
Skill area	S, W	L, R	S, L, R, W	
Outcome	1.1, 1.2, 1.3, 1.4, 3.1, 3.2, 3.3	2.1, 2.2, 2.4	1.1, 1.2, 1.3, 1.4, 2.1, 2.2, 2.4, 2.5, 3.1, 3.2, 3.3	
Speaking (S)	15		5	20
Listening (L)		15	15	30
Reading (R)		15	15	30
Writing (W)	15		5	20
Total value	30	30	40	100

# **Spanish Continuers**

Component	Task 1	Task 2	Task 3Yearly Exam	Weighting
Timing	Term 2 Week 3/4	Term 2 Week 8/9	Term 3 Week 8/9	
Skill area	S, R	L, W	S, L, R, W	
Outcome	1.2, 2.1, 2.2, 2.3, 3.1	2.1, 2.2, 2.3, 3.1, 3.4, 3.5	1.1, 1.2, 1.3, 1.4, 2.1, 2.2, 2.3, 3.1, 3.3, 3.4, 3.5, 3.6	
Speaking (S)	15		5	20
Listening (L)		15	15	30
Reading (R)	15		15	30
Writing (W)		15	5	20
Total value	30	30	40	100

### Sport, Lifestyle and Recreation

Components	Task 1	Task 2	Task 3	Weighting
Description	Case Study First aid	Presentation Healthy lifestyles	Written Report Individual games and sports application	
Timing	Term 1 Week 10	Term 2 Week 9	Term 3 Week 9	
Outcomes	1.3, 2.5, 3.6, 4.2, 4.4, 4.5	1.5, 2.3, 3.5, 4.3	1.1, 1.3, 2.1, 3.1, 3.2, 4.1, 4.4	
Knowledge and understanding of course content	10	15	15	40
Skills in critical thinking, research, analysing and communication	20	20	20	60
Total value	30	35	35	100

### Studies of Religion 1 unit

Component	Task 1	Task 2	Task 3	Weighting
Description	Short written report: Nature of Religion and Beliefs	Portfolio	End of course exam	
Timing	Friday Week 8 Term 1	Friday Week 7 Term 3	As per exam timetable Late Term 3	
Outcomes	P1, P2, P6, P8, P9	P1, P2, P3, P4, P5, P6, P7, P8, P9	P1, P2, P3, P4, P5, P6, P8, P9	
Knowledge and understanding of course content	5	5	10	20
Source-based skills	5		5	10
Investigation and research		10		10
Communication of information, ideas and issues in appropriate forms	5		5	10
Total value	15	15	20	50

# Studies of Religion 2 unit

Component	Task 1	Task 2	Task 3	Weighting
Description	Short written report: Nature of Religion and Beliefs	Research and report about one religious tradition	End of course exam	
Timing	Friday Week 5 Term 1	Friday Week 5 Term 2	Late Term 3 As per exam timetable	
Outcomes	P1, P2, P6, P8, P9	P3, P4, P5, P6, P7, P8, P9	P1, P2, P3, P4, P5, P6, P8, P9	
Knowledge and understanding of course content	5	10	15	30
Source-based skills	5		10	15
Investigation and research	10	10	10	30
Communication of information, ideas and issues in appropriate forms	10	10	5	25
Total value	30	30	40	100

### **Textiles and Design**

Component	Task 1	Task 2	Task 3	Weighting
Assessment task	Design skills	Properties and performance of textiles	Exam	
Outcomes	P1.2, 2.1, 2.2, 2.3, 3.1, 3.2, 4.1	P2.1, 2.2, 2.3, 3.1, 3.2, 4.1	P1.2, 2.1, 3.1, 3.2, 4.1 5.1, 5.2 6.1	
Timing	Term 2 week 3 12 May 2021	Term 3 week 4 11 August 2021	Term 3 week 8 TBA	
Knowledge and understanding of textiles and the textile industry	10	10	20	40
Skills in design, manipulation, experimentation, analysis, manufacture and selection of textiles for specific end purposes using appropriate technology	25	25	10	60
Total value	35	35	30	100

### **Visual Art**

Component	Task 1	Task 2	Task 3	Weighting
Description	Case study 1 Body of Work	Case Study 2 Critical and Historical Study	Exam	
Timing	Term 1 Week 8	Term 2 Week 7	Term 3 Week 9/10 As per Exam timetable	
Outcomes	P1, P2, P3, P4 P7, P8, P9 P10	P1, P2, P3, P4,P5, P6, P7, P8, P9 P10	P7, P8, P9 P10	
Art making	25	25		50
Art criticism and Art History	10	15	25	50
Total value	35	40	25	100

### Visual Design

Component	Task 1	Task 2	Task 3	Weighting
Description	Design Brief 1	Design Brief 2 & Historical and Critical study	Exam	
Timing	Term 1 Week 8	Term 2 Week 7	Term 3 Exam Week	
Outcomes	DM 1-6	DM 1-6 CH 1-4	CH 1-4	
Design making and Journal	40	30		70
Critical/Historical		10	20	30
Total value	40	40	20	100

# **Work Studies**

Component	Task 1	Task 2	Task 3	Weighting
Description	Build a working life	Role Statement: Employee Rights & Responsibilities	Prepare a Resume	
Timing	Term 1 Week 8 15 March 2021	Term 2 Week 6 24 May 2021	Term 3 Week 4 2 August 2021	
Outcomes	3, 5, 7, 8, 9	1, 2, 4, 5, 6	2, 4, 5, 6	
Knowledge and understanding of course content	5	5	20	30
Skills	25	25	20	70
Total value	30	30	40	100

#### **VET Courses**

#### **Vocational Education and Training Assessment**

#### How does VET assessment occur?

Assessment does not compare you against other students. It compares each individual against the 'competence' requirements of the training package.

At the commencement of the course, you will be given an assessment schedule indicating the timing, competencies and methods of assessment. You will have the opportunity to develop skills over time.

Teachers will usually organise a number of chances for students to demonstrate a competency. You may seek further opportunities to demonstrate competencies during the course.

Some assessment will be ongoing and evidence of competence will be gathered on a continuous basis. Other evidence will be collected through specific assessment tasks and events such as projects and assignments, written and practical tests, portfolios, role plays and simulations.

Your competence can only be assessed by a qualified VET teacher and/or an industry qualified assessor

#### So what is Competency?

Demonstrating competence means that you can perform the task or show an understanding to the level required by the industry standards. When you successfully demonstrate your competence against a particular standard you will be judged as competent. There is no pass or fail. You are either competent or not yet competent. If you believe that you have not been fairly assessed you have a right of appeal. The school's assessment policy provides full details on how each unit of competency will be assessed and the appeals process. Consistent attendance and sustained effort at all course activities are essential for gaining the qualification and meeting HSC requirements.

#### What is Recognition of Prior Learning (RPL)?

If you have had previous work or life experiences you will need to produce evidence to enable your teacher to assess your skills to ensure they are at industry standard.

RPL will only be granted for competencies where you are able to demonstrate achievement of all of the learning outcomes and performance criteria for that unit of competency. You would then be exempted from undertaking the training and assessment for that unit of competency.

If you have already completed content and learning for all or part of a similar unit/s of competency that is deemed equivalent, you may be eligible for credit transfer. Credit Transfer will be granted where you provide a result notice, certificate or competency record.

#### What is Credit Transfer?

If you have already completed content and learning for all or part of a similar unit/s of competency that is deemed equivalent, you may be eligible for credit transfer. Credit transfer will be granted where you provide a result notice, certificate or competency record.

#### What about examinations?

In most vocational courses you can choose to undertake an optional

HSC examination in order to count the course towards your Australian Tertiary Admission Rank (ATAR).

Exams throughout the course may contribute to the determination of competence and will be used to calculate and estimate HSC examination mark in the case of misadventure.



NESA COURSE: Business Services 2021

#### BSB20115 Certificate II in Business Services

			Event 1	Event 2	Event 3	Event	Event	Event
BSB20115 Ce	BSB20115 Certificate II in Business Services					Preliminary Half Year Exam*	Event work Placement 1*	Preliminary Yearly Exam*
			Date: Week 10 Term 1	Date: Week 9 Term 2	Date: Week 8 Term 3	N/A	Date: Week 8 Term 2	N/A
Event	Code	Unit of Competency						
WHS	BSBWHS201 BSBITU211 BSBITU307	Contribute to health and safety of self and others Produce digital text documents Develop keyboarding speed and accuracy						
Working in a Business environment	BSBIND201 BSBITU211 BSBITU307	Work effectively in a business environment Produce digital text documents Develop keyboarding speed and accuracy						
Finance and spreadsheets	BSBITU212 TLIP2029	Create and use spreadsheets Prepare and process financial documents						

Depending on the achievement of units of competency, the possible qualification outcome is a Certificate II in Business Services BSB20115 or a Statement of Attainment towards Certificate II in Business Services BSB20115.

The exam events will be confirmed by your teacher as they may be used for the assessment of competencies and/or NESA reporting requirements Selected units only to be confirmed by your teacher.

The assessment components in this course are competency based. This means that students need to demonstrate that they have gained and can apply the specific knowledge and skills of each unit of competency. Competency assessment is graded as "not yet competent" or "competent". In some cases, other descriptive words may be used leading up to "competent". This means a course mark is not allocated.

# NESA COURSE: Foundation Skills for Work and Vocational Pathways Year 11 2021 FSK20113 Foundation Skills for Work & Vocational Pathways

		Event 1	Event 2	Event 3	Event 4	Event 5	Event 6	Event 7	Event 8	Event 9
FSK20113 Foundation Skills for Work & Vocational Pathways		Date: Week: 3 Term: 1	Date: Week: 6 Term:1	Date: Week: 10 term: 1	Date: Week: 5 Term: 2	Date: Week: 10 Term: 2		Date: Week: 6 Term: 3	Date: Week: 8 Term: 3	Date: Week: 10 Term: 3
Code	Unit of Competency									
FSKLRG10	Use routine strategies for career planning									
FSKLRG11	Use routine strategies for work-related learning									
FSKRDG09	Read and respond to routine standard operating procedures									
FSKRDG10	Read and respond to routine workplace information									
FSKWTG09	Write routine workplace texts									
FSKNUM14	Calculate with whole numbers & familiar fractions, decimals & percentages at work									
FSKNUM15	Estimate, measure & calculate with routine metric measurements for work									
FSKDIG03	Use digital technology for routine workplace tasks									
FSKLRG09	Use strategies to respond to routine workplace problems									
FSKWTG07	Write routine formal workplace texts									
BSBWHS201	Contribute to the health and safety of self and others									
BSBITU201	Produce simple word processed documents									
BSBWOR204	Use business technology									
FSKOCM07	Interact effectively with others at work									
FSKOCM04	Use oral communication skills to participate in workplace meetings									
FNSFLT202	Develop and use a savings plan									

#### Tamworth RTO 90162

#### FSK Foundation Skills for Work and Vocational Pathways Package

Depending on the achievement of units of competency, the possible qualification outcome is a Certificate II in Foundation Skills for Work and Vocational Pathways (FSK20113) or a Statement of Attainment towards a Certificate II in Foundation Skills for Work and Vocational Pathways (FSK20113)

The assessment components in this course are competency based. This means that students need to demonstrate that they have gained and can apply the specific knowledge and skills of each unit of competency. Competency assessment is graded as "not yet competent" or "competent". In some cases other descriptive words may be used leading up to "competent". This means a course mark is not allocated

NESA COURSE: Hospitality Curriculum Framework SIT20316 Certificate II in Hospitality

Preliminary 2021

#### Student Competency Assessment Schedule

Assessment Beverage	Events for Hospitality Food and	Topic quiz	Event No. 1B	Event No. 1	Event No. 2	Event No. 6	Event No. 5	
Delivery Stra	itegy B	Online	If You Can't Eat It, Leave It!	Café Culture	Working in Industry	E-Portfolio check 1	Resource Management	Work Placement
SIT20316 Ce	rtificate II Hospitality	These quizzes combined with	Date:	Date:	Date:	Date:	Date:	Date:
(2 Units x 2 Y	ears)	event assessments will	Week: 9	Week: 9	Week: 9	Week: 6	Week: 6-9	Week: 6-9
(Z Offits X Z T	ears)	determine outcome of units	Term 1 2021	Term 2 2021	Term 3 2021	Term: 3 2021	Term: 3	Term: 3
Code	Unit of Competency							
SITXFSA001	Use hygienic practices for food safety	Term 1 Wk 6	✓					
SITXWHS001	Participate in safe work practices	Term 1 Wk 11	✓			Portfolio checks and feedback		
SITHFAB005	Prepare and serve espresso coffee	Term 2 Wk 4		✓		on students skill and		
SITHFAB007	Serve Food and Beverage	Term 3 Wk 4			<b>✓</b>	knowledge development		
SITHFAB004	Prepare and serve non-alcoholic beverages	Term 3 Wk 8			✓			
BSBWOR203	Work effectively with others	Term 3 Wk 8			<b>✓</b>			
BSBSUS201	Participate in Environmentally sustainable work practices	Term 3 Wk 10					✓	✓

The possible Preliminary outcome of the course is a Statement of Attainment towards a SIT20316 Certificate II in Hospitality. Assessments are competency based. Students' will need to be able to consistently apply the specific knowledge and skills of each unit of competency. Competency assessment is graded as "not yet competent" or "competent". In some cases other descriptive words may be used leading up to "competent". A course mark is not allocated.


NESA COURSE: 2021 Retail Services (120 and 240 hours)

Preliminary/120hr outcome: Statement of attainment

	E		Event No. 2	Event No. 3	Work	Yearly Exam*
SIR30216 Certificate III in Retail		There's no I in team	Better safe than sorry	Cash me outside	Placement	
		Date:26.03.21 Week: 9 Term: 1 2021	Date: 28.05.21 Week: 6 Term: 2 2021	Date: 10.09.21 Week: 9 Term: 3 2021	Term: 2 & 3	Date: Week: TBA Term:
Code	Unit of Competency					
SIRXIND001	Work effectively in a service environment	✓				
SIRXCOM002	Work effectively in a team	<b>✓</b>				
SIRXWHS002	Contribute to workplace health and safety		<b>✓</b>			
SIRXIND002	Organise and maintain the store environment		<b>✓</b>			
SIRXCEG001	Engage the customer			✓		
SIRXCEG002	Assist with customer difficulties			✓		
SIRXCEG003	Build customer relationships and loyalty			✓		

Depending on the achievement of units of competency, the possible Preliminary qualification outcome is a Statement of Attainment towards SIR30216 Certificate III in Retail. The assessment components in this course are competency based. This means that students need to demonstrate that they have gained and can apply the specific knowledge and skills of each unit of competency. Competency assessment is graded as "not yet competent" or "competent". In some cases other descriptive words may be used leading up to "competent". This means a course mark is not allocated.

# **Study support information**



#### **Study Skills and Time Management**

- 1. Ensure that you organise your day so that ample time is allocated to your studies.
- 2. Develop your own study timetable.
- 3. Keep a balance between subjects.
- 4. Contact your teacher to discuss aspects of your work or any problems you may encounter.
- 5. Keep up-to-date with your work. Do not fall behind in your work.
- 6. Remember personal research and extensive reading is an important feature of your study program.
- 7. Aim at developing your personal best.
- 8. Develop study habits that suit your personal needs. Learning styles vary from person to person. You may be a visual, auditory, or kinaesthetic learner. Discussing your work with interested people is often thought- provoking.
- 9. Allow for some leisure time to avoid becoming stressed.
- 10. Revise regularly For example travel time could be used effectivelyto study.

#### Important considerations

Being able to manage your time is a key study skill. Studying at Stage 6 in both Year 11 and Year 12 does require a serious commitment to your work. As a student you will be required to complete the set assessment tasks and title pages for each subject, but time should also be spent on independent study and revision. You must organise your time effectively, develop a study routine and remain committed to your work. Your teacher will advise you, and have suggestions for your approach to your studies and all aspects of your work.

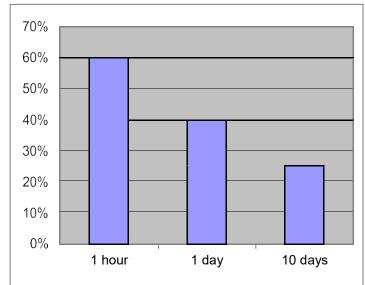
Distance Education teachers aim to enable all students to reach their full potential.

#### A Note on Forgetting

Some students are not aware that everyone forgets things at an amazing rate. You must revise regularly. This graph gives you some indication of how much a typical person will forget without revising.

Percentage remembered

Without any revision after initial learning



Percentage remembered

The information on the following pages, relating to improving memory, was taken from a website NSW HSC Online especially designed by Charles Sturt University for students preparing for the HSC.

This site provides numerous links to assist you with your personal study needs. You can Google NSW HSC online or go to:

### **Study and Exams**

Refer to your Student Portal and the NESA website for information on study and exams.

#### **Memory and Learning Styles**

The main reason we forget something is because we never really learnt it in the first place

#### Memory

A good memory is something we must work towards. Things are forgotten because they never really have made a strong impression on us in the first place. The reasons for this lack of impression are as varied as one person to the next. Nevertheless, the most common reasons are:

- you are thinking about something else—you are not listening
- you do not think the idea was important
- you do not take, or have the time, to learn or store the material properly.

To remember information you need to realise that your memory operates on four levels of efficiency. Your ability to remember something increases from level 1 to level 4 depending on what you do with the information.

#### Level 1:

Hear or read the material once (not reliable for a test).

#### Level 2:

Read the information and review it once or twice (this is cramming– you will forget most of what you have read).

#### Level 3:

Read the information, review the material several times, write it down, and test yourself over the next two days (expect fairly good recall).

#### Level 4:

Repeat and frequently write down the information over a period of 3-6 days (gives you excellent retention).

If you do not review what you have learned, you will forget 70% within an hour and 84% within 48 hours. One of the best forms of review is teaching, or telling someone else about the information using your own words. This is where study groups become invaluable.

#### **Learning Styles**

People learn and memorise information using a variety of "learning styles." Learning styles are how you concentrate, process and remember new and difficult information. You may remember information more easily through any combination of the following styles:

- hearing
- seeing
- reading
- writing
- illustrating
- firsthand experience

Be aware of your best styles of learning. Reading textbooks and other related material, as well as doing all the set assignments, are the other parts of the learning equation. It is beneficial for you to combine learning styles to be successful.

#### When you are studying:

- read the information aloud
- write it down
- read it over and over
- put it into a form or format that will make sense to you
- draw a diagram
- relate the information to what you already know
- picture and try to experience what you are learning
- teach the information to someone else.

#### Some Further Memory Advice and Examination Strategies

- 1. Find a good place to study and ensure that you have all the tools you need—computer, study notes, pens, paper and dictionary. Ensure that your study area is comfortable and the lighting is good.
- 2. Use the note-taking that best suits you
  - summarise important points,
  - underline key words, sentences and phrases
  - read, recall, reflect and review.
- 3. Use mnemonic devices to assist you in your learning
  - use rhyme where possible to remember keypoints
  - use an acronym to create a word using the first letter of keywords
  - use an acrostic sentence or phrase formed by words beginning with the first letter of each word you need to remember.
- 4. Memorise actively, not passively
  - try to use your senses to assist with learning sight: not merely reading but visualising, sound: read aloud listen to your voice, you may use a recording device and listen to it in various locations
  - use association in your learning, relating the fact(s) to something significant to you.
- 5. Use constructive repetition to assist you in your remembering
  - · read the information out loud, close your eyes and repeat it to yourself
  - close your eyes and repeat the information
  - write the information down
  - repeat the steps if necessary.

#### **Examination Strategies**

- 1. Your examination study should not be confined to a last minute cramming. Ensure that you are well-prepared and have followed your study time table effectively.
  - The last weeks should be an extensive review of your work
  - A good night's sleep before the examination is important
  - Arrive at the examination centre early, so you are not rushed
  - Check you have the correct examination equipment (where applicable, pen, paper, watch, calculator).
- 2. Read the set questions thoroughly, thinking carefully about the meaning. Underline key words. You must understand the question if you are to give a satisfactory answer. Adhere to any instructions given on the paper, or stated verbally by the supervisor.
- 3. Be careful of your time allocation. Note the questions which have been allocated the most marks, these will require the greater time.
- 4. Multiple choice questions ask you to select the answer that best answers the questions. When attempting multiple choice questions, the wording of the multiple choice is vital to your interpretation. Read all the possible answers through carefully, perhaps the use of tense (past, present and future) and singular or plural wording may help with your answer. Words such as sometimes, usually, rarely, and never, may provide clues to the correct answer. If you are unsure about an answer, eliminate all those which you consider are wrong. Do not spend too long on one question, especially when all answers are worth the same amount of marks.
- 5. When answering an essay type question, again ensure that you understand the meaning of the question. Try to interpret it in your own words. Be aware of key words such as analyse, compare, contrast, and, to what extent. A glossary of key words is included at the end of this booklet. A guide to essay writing is also included on the following pages.

#### A Guide to Essay Writing

Each subject may have varying aspects to consider when writing an essay. The teacher of the subject you are studying will provide you with details relevant to a particular course.

The following will serve as a general guide to essay writing.

An essay basically consists of an introduction, the main body of the essay and a conclusion. You must read the set question carefully and be aware of key words. If you are working under examination conditions it will be beneficial to spend a few minutes planning your work. Prepared essays will allow you greater time for reflection.

#### The introduction

Your introduction is basically a summary of your answer to the set question. It will address your line of argument (or your thesis). You may need to refer to other associated texts if the set question states this as a requirement. Be very careful that you are addressing the question asked. If your introduction is a good one, it will assist you in maintaining your line of argument throughout your writing.

#### The main body of your essay

The main body will follow the central line of thought and will support your thesis. Each paragraph will focus on a main idea; it will provide examples to substantiate your line of argument.

Each paragraph should be introduced by a topic sentence which clarifies the ideas being introduced in the paragraph.

Each paragraph should clearly follow the one before; the essay should not be disjointed. There should be a logical sequence. Linking phrases or words will assist in allowing your essay to flow. The number of paragraphs used will depend on the word limit or time allowed for the essay, especially if working under examination conditions. Remember your line of argument with relevant supporting details, must continue throughout your writing. You are proving what you have stated in your introduction, presenting your case, just as a barrister with supporting evidence, presents his case to a judge or jury.

#### The conclusion

The final paragraph in your essay is the summing up of your main points raised. It is the final summation. The marker will decide if you have presented your case successfully.

Prepared essays will require careful planning and proofreading. Punctuation, grammar and spelling should be faultless. Examination essays also should not neglect appropriate language, grammar, spelling and punctuation. Consistent effort is required throughout the course to improve your writing style, syntax, spelling and punctuation. These literacy aspects are very important in successful essay writing.

# A Glossary of Key Words

Syllabus outcomes, objectives, performance bands and examination questions have key words that state what students are expected to be able to do. A glossary of key words has been developed to help provide a common language and consistent meaning in the Higher School Certificate documents. Using the glossary will help teachers and students understand what is expected in responses to examinations and assessment tasks.

Account	Account for: state reasons for, report on. Give an account of:
Α Ι	narrate a series of events or transactions
Analyse	Identify components and the relationship between them; draw out and relate implications
Apply	Use, utilise, employ in a particular situation.
Appreciate	Make a judgement about the value of
Assess	Make a judgement of value, quality, outcomes, results or size.
Calculate	Ascertain/determine from given facts, figures or information
Clarify	Make clear or plain
Classify	Arrange or include in classes/categories
Compare	Show how things are similar or different
Construct	Make; build; put together items or arguments
Contrast	Show how things are different or opposite
Critically	Add a degree or level of accuracy depth, knowledge and understanding
(analyse/evaluate)	logic, questioning, reflection and quality to (analysis/evaluation)
Deduce	Draw conclusions
Define	State meaning and identify essential qualities
Demonstrate	Show by example
Describe	Provide characteristics and features
Discuss	Identify issues and provide points for and/or against
Distinguish	Recognise or note/indicate as being distinct or different from; to note differences between.
Evaluate	Make a judgement based on criteria; determine the value of
Examine	Inquire into
Explain	Relate cause and effect; make the relationships between things evident;
	provide why and/or how
Extract	Choose relevant and/or appropriate details
Extrapolate	Infer from what is known
Identify	Recognise and name
Interpret	Draw meaning from
Investigate	Plan, inquire into and draw conclusions about
Justify	Support an argument or conclusion
Outline	Sketch in general terms; indicate the main features of
Predict	Suggest what may happen based on available information
Propose	Put forward (for example a point of view, idea, argument, suggestion) fo
	consideration or action
Recall	Present remembered ideas, facts or experiences
Recommend	Provide reasons in favour
Recount	Retell a series of events
Summarise	Express, concisely, the relevant details
Synthesise	Putting together various elements to make a whole

